DBT FOUNDATIONS

Where to start with Duxbury Braille Translator (DBT)





Hello!

Kyle DeJute

Braille Trainer at APH

Braille Transcriber certified in Nemeth Code, Textbook Formats, and UEB; proficient in UEB for technical material (UEB Math/Science)

Not Goals

- a. You do not have to know all the codes.
- b. We will not cover all possible ways to interact with DBT.
- c. There is a LOT of information in just a little time.
- d. The first part of this presentation includes glimpses of concepts that we will examine in detail further along.



Goals

- 1. Identify three file types in DBT
- 2. Define four key terms
 - o character style, paragraph style, code, template
- 3. Locate and explain the setting "read formatted braille without interpretation"





DXP, DXB, BRF File types in Duxbury Braille Translator

Foundations of DBT

BRF – Braille Ready File

- No codes or styles
- Hard spaces, line breaks, page breaks, ASCII characters
- Often for embosser
- Easily readable by multiple software programs, including text editors





BRF – Braille Ready File views

🗱 The Duxbury Braille Translator - [Mrs. Dalloway excerpt.dxb -- New Braille Document] E File Edit View Layout Table Document Global Help

🗱 The Duxbury Braille Translator - [Mrs. Dalloway excerpt.dxb -- New Braille Document] File Edit View Lavout Table Document Global Help



BRF – Braille Ready File views (cont.)

XX The Duxbury Braille Translator - [Mrs. Dalloway excerpt.dxb -- New Braille Document] File Edit View Layout Table Document Global Help

 1
 1
 1
 1
 1
 1
 1
 1
 1
 1
 1
 1
 1
 1
 1
 1
 1
 1
 1
 1
 1
 1
 1
 1
 1
 1
 1
 1
 1
 1
 1
 1
 1
 1
 1
 1
 1
 1
 1
 1
 1
 1
 1
 1
 1
 1
 1
 1
 1
 1
 1
 1
 1
 1
 1
 1
 1
 1
 1
 1
 1
 1
 1
 1
 1
 1
 1
 1
 1
 1
 1
 1
 1
 1
 1
 1
 1
 1
 1
 1
 1
 1
 1
 1
 1
 1
 1
 1
 1
 1
 1
 1
 1
 1
 1
 1
 1
 1
 1
 1
 1
 1
 1
 1
 1
 1
 1
 1
 1
 1
 1
 1
 1
 1
 1
 1
 1
 1
 1

Mrs. Dalloway excerpt.brf - Notepad File Edit Format View Help

,EXC]PT F ,VIRG9IA ,WOOLF'S #FH .1,MRS4 .1,DALL[AY

,MRS4 ,DALL[AY SD %E WD BUY ! FL[]S H]F4
,= ,LUCY _H H] "W CUT \ = H]4 ,! DOORS
WD 2 TAK5 (F _! H+ES2 ,RUMPELMAY]'S M5 7
COM+4 ,& !N1 ?"\ ,CL>ISSA ,DALL[AY1 :AT
A MORN+,-FRE% Z IF ISSU\$ TO *N ON A B1*4
444

,NONS5SE1 NONS5SE6 %E CRI\$ TO H]F1 PU%+ "? ! SW+ DOORS (,MULB]RY'S ! FLORI/S4

-----#FT

,%E ADV.ED1 LI<T1 TALL1 V UP"R1 TO 2 GREET\$ AT ONCE BY BUTTON-FAC\$,MISS ,PYM1 ^: H&S 7 ALW B"R R\$1 Z IF !Y _H



DXP – Duxbury Print

- Includes codes & styles
- Print letters
- Most flexible working file
- Best read by DBT





DXP – Duxbury Print views

** [[[[

🗱 The Duxbury Braille Translator - [Mrs. Dalloway excerpt.dxb -- New Braille Document] E File Edit View Layout Table Document Global Help

X The Duxbury Braille Translator - [for BANA braille via SWIFT_Mrs. Dalloway excerpt (2).dxp New Print Document]
File Edit View Layout Table Document Global Help
<refpagenumber.>68</refpagenumber.>
<pre>KH1-HeadingCentered.>Excerpt from Virginia Woolf's [fts~i]Mrs.</pre>
Dalloway[[fte~i]]
<leftflush.>Mrs. Dalloway said she would buy the flowers</leftflush.>
herself.
<b-bodytext.>For Lucy had her work cut out for her. The doors</b-bodytext.>
would be taken off their hinges; Rumpelmayer's men were coming.
And then, thought Clarissa Dalloway, what a morning-fresh as if
issued to children on a beach.
<b-bodytext.></b-bodytext.>
<b-bodytext>Nonsense, nonsense! she cried to herself, pushing</b-bodytext>
through the swing doors of Mulberry's the florists.
<refpagenumber.>]69[</refpagenumber.>]
She advanced, light, tall, very upright, to be
greeted at once by button-faced Miss Pym, whose hands were
always bright red, as if they had been stood in cold water with
the flowers.
<b-bodytext>There were flowers: delphiniums, sweet peas,</b-bodytext>
bunches of lilac; and carnations, masses of carnations. There
were roses; there were irises. Ah yes-so she breathed in the
earthy garden sweet smell as she stood talking to Miss Pym who
owed her help, and thought her kind, for kind she had been years
ago; very kind, but she looked older, this year, turning her
head from side to side among the irises and roses and nodding









Poll #1

Which DBT file type has more editing flexibility?





DXB – Duxbury Braille

- Includes codes & styles
- ASCII characters in Simbraille font
- Can be a working file *in* a single code
- Best read by DBT






DXB – Duxbury Braille views

XX The Duxbury Braille Translator - [Mrs. Dalloway excerpt.dxb -- New Braille Document] File Edit View Layout Table Document Global Help

🗱 The Duxbury Braille Translator - [for BANA braille via SWIFT Mrs. Dalloway excerpt.dxb -- New Braille Document] 📧 File Edit View Layout Table Document Global Help <refpagenumber.> <h1-headingcentered.> //eftflush.> <b-bodytext.> //b-bodytext.> <b-bodytext.> <b-bodytext.> //b-bodytext.> <refpagenumber.> </refpagenumber.> <b-bodytext.>



Demonstration of File Types in Action





Clones and Evil Scientists





Every Ctrl + T Creates a New Clone

File Edit	View	Layout	Table	Document	Global	Help
New				Ctrl	N	
Open				Ctrl-	-0	
Close				Ctrl-	F4	
Save				Ctrl	-S	
Save as				1	F3	
Translate				Ctrl	-т	
Print				Ctrl	-p	
Emboss				Ctrl	-E	
Exit				Alt-	F4	
1						
2						
3						
4						
5						

A .dxp is the file type generated when a Microsoft Word file is imported into DBT. Each time you "translate" (CTRL + T) a .dxp file, a **separate and new** .dxb file is generated.



Other File Types

- .pdf
- .docx
- .xml (NIMAS)
 - For more information on working with the NIMAC, visit <u>NIMAC.us</u>
 - What is the NIMAC, and where do NIMAS files come from? See part of the News from the NIMAC 2020-10-09 215pm
- and more 📃!



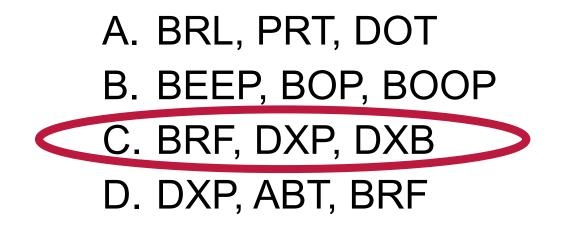






Poll #2

Which of the following lists the three Duxbury Braille Translator file types?





File Types in DBT, summary

DXP files are the most editable Duxbury file type.

DXB files are also editable, but they are not as flexible as a .dxp when it comes to translation using different braille codes (because the file is made up of braille characters specific to the code that was used in its first creation).

BRF files are hardly editable at all, because their formatting is so rigid. .brf files are most appropriate for production and sharing of braille files, because they require relatively little memory and can be interpreted by multiple software programs.



File Types in DBT, summary (cont.)

Duxbury Braille Translator uses three file types. These are:

- .brf ("braille ready file")
 - ASCII characters, hard spaces, line breaks, and page breaks
- .dxp ("Duxbury print")
 - $\circ~$ print letters, codes, and styles
- .dxb ("Duxbury braille")
 - ASCII characters, codes, and styles





CODES

Foundations of DBT

Instructions for DBT





All Word Processors use some form of mark-up codes, which may or may not be visible to the user, to determine how a page element is displayed and printed. An obvious example is making a word appear **bold.** ...

bold

DBT likewise uses codes, but its codes relate to how your Braille is translated and formatted. ...



Code examples

- pg
- <
- >
- fts~i
- g1
- and more



How Do You Even Know DBT Codes?

- You can look up codes in the <u>DBT</u>
 <u>Codes Quick Reference</u>
- Duxbury's "Braille" tab in Word has a curated collection of codes and styles.
 - "Braille" tab comes along with
 <u>SWIFT</u> (free program from Duxbury that bridges Word and DBT)
- Experience, study, and sharing





Codes in a Table Example

🗱 The Duxbury Braille Translator - [Nonsense tables_for braille.dxb New Braille Document]	
📧 File Edit View Layout Table Document Global Help	
	🗱 The Duxbury Braille Translator - [Nonsense tables_for braille.dxp New Print Document]
2 * ** ** ** ** ** ** ** 2 2 2 2 * ** **	File Edit View Layout Table Document Global Help
	<pre><centered.>Nonsense Table</centered.></pre> /Centered.>
	<pre><bb-boxbegin.></bb-boxbegin.></pre>
	<pre></pre>
	<1-3.>[>]number of[>]number of[>]favorite 1-3.
	<pre><</pre>
	<1-3.> ExactTranslation>[as-is]"33333[>]"333333[>]"333333[>]"333333
	[>]"333333333[compress] 1-3.
	<1-1.>[[stb1:l:8:P~"]][[stb2:l:17:P~"]][[stb3:l:26:P~"]] 1-1.
	<1-3.>Charles[>][]4[>][]12[>][]veggie 1-3.
	<1-3.>Dave[>][']3[>][']24[>][']anchovie 1-3.
	<1-3.>Smith[>][]2[>][]48[>][]pepperoni 1-3.
	<1-3.>Shaw[>][]1[>][]60[>][]cheese 1-3.
	<be-boxend.> </be-boxend.>





"View Codes"

- Alt + F3
- View menu, Codes



How To Insert DBT Codes

- Ctrl + [
- Layout Menu
- F9





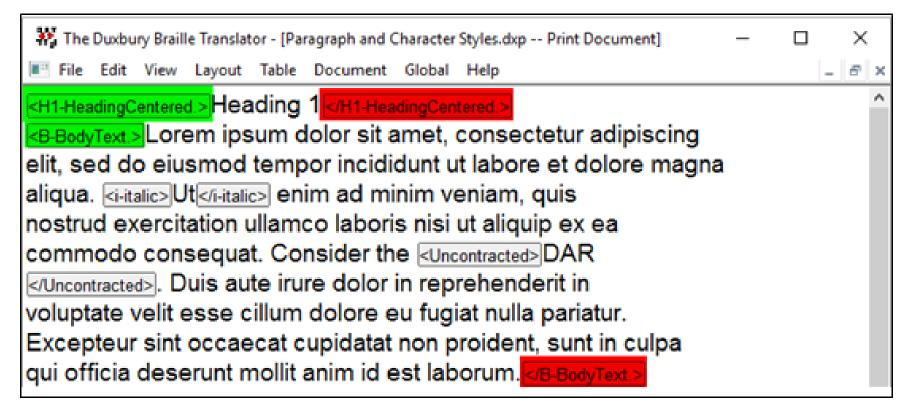


STYLES "paragraph" and "character"

Foundations of DBT

Paragraph Styles

Essentially, paragraph styles affect page-level formatting,





Character Styles

and character styles affect symbol-level formatting.

The Duxbury Braille Translator - [Paragraph and Character Styles.dxp Print Document] -	- 🗆	ı ×
File Edit View Layout Table Document Global Help		- 8 ×
HeadingCentered.		^
<b-bodytext.>Lorem ipsum dolor sit amet, consectetur adipiscing</b-bodytext.>		
elit, sed do eiusmod tempor incididunt ut labore et dolore magna		
aliqua. <mark><i-italic></i-italic></mark> Ut <mark></mark> enim ad minim veniam, quis		
nostrud exercitation ullamco laboris nisi ut aliquip ex ea		
commodo consequat. Consider the <a>Uncontracted DAR		
/Uncontracted>. Duis aute irure dolor in reprehenderit in		
voluptate velit esse cillum dolore eu fugiat nulla pariatur.		
Excepteur sint occaecat cupidatat non proident, sunt in culpa		
qui officia deserunt mollit anim id est laborum. <a> <br <="" td=""/><td></td><td></td>		



Character Styles Fit INSIDE a Paragraph Style





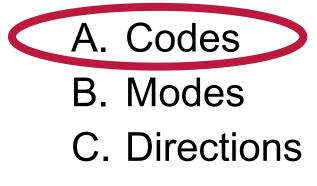






Poll #3

What is the term for what we have called "instructions for Duxbury"?



D. SWIFT





What's in a Paragraph Style?

- First line start position
- Runover line start position
- Blank line(s)
- Protection
- and more



Paragraph Styles are Made Up of a Family of Instructions to DBT





Paragraph Style vs Character Style Names

- Paragraph style names end with a period
- Character style names have no period at their ends
- h3. or H3-HeadingCell7. vs bold or Uncontracted

	\wedge	∇	
			þ



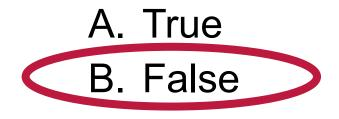






Poll #4

True or False? When you edit a DXB (Duxbury braille file), the DXP changes as well. (DXP is a Duxbury print file.)



It's false in reverse as well. If you edit a DXP, it has no effect on any existing DXB. Separate files in DBT are all unconnected.



How to Apply a Style

- 1. "Layout" dropdown menu
- 2. Apply Style...

or **F8**








Note on DBT's "Translated Line"

The existence of paragraph styles and passage indicators in braille codes is why we should take the translated line with multiple grains of salt.







TEMPLATES



Template as Skeleton

"... A template is a 'skeleton' for the document that provides the structure for translation and formatting. ..."

- from DBT Documentation on "Templates"



What's in a Template?

A DBT template contains or references the following:

- DBT Translation Table
 - Main and secondary
- Set of DBT styles, including definitions
- Word-to-DBT Style Mapping file ("word:mws")
- and more



How To Set Your Default Template

1. "File" dropdown menu

2. New...

- 3. Highlight template you want
- 4. "Mark template as default" button

5. OK





R



HELP FILES Documentation: in-program and online

In-program **Documentation**

File

"Help" menu

- Help Topics...
- Translate Help...
- New in ullet
- Registration... •
- Check for Updates ullet
- About DBT... \bullet

ile	Edit	View	Layout	Table	Document	Global	Help
				H	Help Topics		
				Translate Help			- 8
				F	Favorite Topic	s	- 8
				1	New in 12.4		- 1
				F	Registration		
				(Check for Up	dates	- 8
					About DBT		- 8



Documentation Online

- The content of the "Help" menu (aka DBT's documentation) is available online at <u>https://www.duxburysystems.com/</u> <u>documentation/dbt12.5/index.htm</u>
- Getting "Help" online lets you bookmark and search easily
- Documentation for versions other than 12.5 is also available online

S Duxbury DBT 12.5 Help File ×

Duxbury DBT 12.5 Help File

Text copyright by Duxbury Systems, Inc. (most text authored by George Bell)

Please bookmark this location.

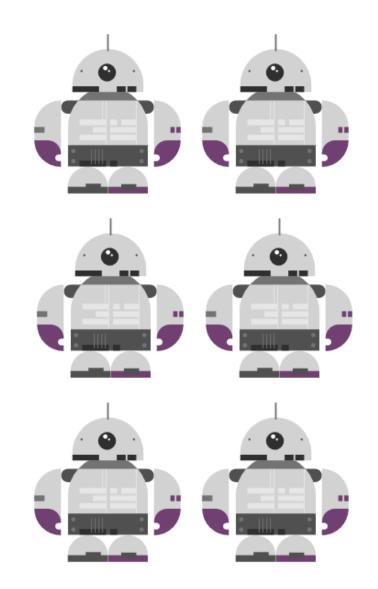
Table of Contents

1: Welcome to DBT 2: Setting Up Your DBT 3: Starting to Use DBT 4: The Menus 5: Working with Microsoft Word 6: Mathematics 7: Templates, Styles, and Codes 8: Languages Supported 9: Embossers and Embossing 10: Comprehensive List of Characters 11: Troubleshooting 12: Miscellaneous

1: Welcome to DBT

Welcome to DBT





How To Find Out What Version of DBT You Have

- 1. "Help" dropdown menu
- 2. About DBT...
- 3. First line in the resulting pop-up



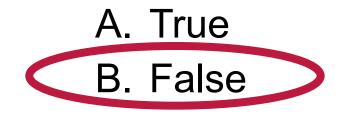






Poll #5

True or False? Editing a BRF is usually the most efficient way to use DBT (Duxbury Braille Translator).





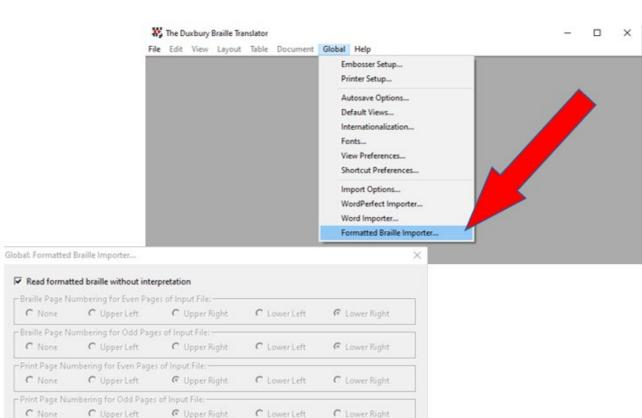


THE BRF SETTING

Read formatted braille without interpretation

How To Make Sure You See the Real BRF in DBT

- 1. "Global" dropdown menu
- 2. Formatted Braille Importer...
- 3. check "Read formatted braille without interpretation"



C All Pages

C All Pages

OK

C Even Pages

C Even Pages

C No Header

@ No Footer


C Odd Pages

C Odd Pages

40




Cancel





COMING SOON

Join us in February for **How Braille Works** Electronically Feb 28th (Monday) 12:00-1:00 ET





BONUS NOTES

In case we have time, inspiration for discussion

Terms

- Program window
- Code
- Paragraph style
- Character style
- ASCII
- Simbraille font
- Hard space
- Line break
- Page break

- SWIFT
- Braille tab



Tricks

- Inserting codes in Word
- Opening a BRF using a text editor
- Modify styles (especially to explore what a style does)
- Changing font of DXP or DXB/BRF and why that is *not* translating the file
- Why DBT never shows "brf" in file name within program window
- rm0:0 code
- tld code
- Using stb codes for tables
- Navigating the Help menu (in-program and online)
- Using Jaws to read codes character by character

